\land



TECHNICAL DATA SHEET



GUTEX Ultratherm is the sarking board with unique rain protection thanks to its patented tongue and groove profiling – with a high insulation value.

Ingredients

- Untreated fir and spruce
- 4.0 % PUR resin
- 0.75 % paraffin

Disposal

• Waste code numbers as per AVV 030105, 170201

Bulk density ρ [kg/m³]	~ 180			
Nominal thermal conductivity λ_D [W/mK]	0.042			
Vapour diffusion µ	3			
Compressive stress/strength [kPa]	≥ 150			
Tensile strength perpendicular to the surface [kPa]	≥ 20			
Short-term water absorption [kg/m ²]	≤ 1			
Air flow resistivity [kPa s/m ²]	≥ 100			
Specific heat capacity [J/kgK]	2100			
Maximum working temperature [°C]	110			
Fire reaction Euro Class as per EN 13501-1	E			
Product standard	EN 13171			
Board type as per EN 622-4	SB.E			
Board designation	WF-EN 13171-T5-WS1,0- CS(10/Y)150-TR20-MU3- AF,100			





Detailed information

Joint type	Tongue and groove					
Thickness [mm]	50*	60	80	100		
Length × width [mm × mm]	1780 × 600					
Actual coverage: Length × width [mm × mm]	1749 × 569					
Actual coverage: Square metres per board [m ²]	1.00					
m²/Piece(s)	1.06					
Weight per board [kg]	9.60	11.50	15.40	19.20		
Weight per m ² [kg]	9.00	10.80	14.40	18.00		
Piece(s)/Pallet	42	36	26	20		
Square metres per pallet [m ²]	44.85	38.44	27.76	21.36		
Weight per pallet [kg]	4	90	430	390		
Nominal thermal resistance R _D [m ² K/W]	1.15	1.40	1.90	2.35		
sd value [m]	0.15	0.18	0.24	0.30		

Joint type	Tongue and groove				
Thickness [mm]	120	140	160		
Length × width [mm × mm]	1780 × 600				
Actual coverage: Length × width [mm × mm]	1749 × 569				
Actual coverage: Square metres per board [m²]	1.00				
m²/Piece(s)	1.06				
Weight per board [kg]	23.10	30.80			
Weight per m ² [kg]	21.60	25.20	28.80		
Piece(s)/Pallet	18	14	12		
Square metres per pallet [m ²]	19.22	14.95	12.81		
Weight per pallet [kg]	420	390			
Nominal thermal resistance R_D [m ² K/W]	2.85	3.30	3.80		
sd value [m]	0.36	0.42	0.48		

* Article currently not available

Ecological Building Systems

For stockist information and full technical support for your project, please contact Ecological Building Systems or visit www.EcologicalBuildingSystems.com





PRODUCT INFORMATION

Areas of use

- Additional insulation in old and new buildings
- As rainproof sarking
- For external boarding on stud frame constructions (rainscreen facades)
- UDP-A according to ZVDH regulations
- As per the associations' leaflet

Advantages

- High dimensional accuracy for time-saving and simple installation
- Single-layer, homogeneous bulk density profile
- Hail resistance (TÜV Rheinland confirms highest hail protection class HW5)
- Windproof
- Rainproof from 15° roof pitch without additional covering or taping of the board joints
- Can be exposed to the elements for 3 months as a temporary roof
- No nail sealing tapes or nail seals necessary
- Additional thermal insulation
- Minimisation of thermal bridges
- Outstanding heat storage capacity → impressive summer heat protection
- Improvement of sound insulation
- Moisture-regulating
- Vapour-permeable
- Guarantee deposited with the Central Association of the German Roofing Trade
- Wood as the sustainable raw material → recyclable
- Manufactured in the direct vicinity of Switzerland (Waldshut, Black Forest)
- Ecologically safe (natureplus[®] certified)
- Practical: Combination of different thicknesses within the entire thickness range possible, e.g. when over-insulating the eaves

Installation instructions

- Store and work with the boards in a dry place
- Install the boards with the labelled side facing outwards
- Adhere to rafter unit spacing:

Panel thickness in mm	Maximum rafter axial dimension in cm			
50/60	110			
80/100/120/140/160	125			

- Install the boards horizontally; they must fit accurately and be joint-tight
- Gaps between rafters are not accessible
- Fasten immediately with counterlathing
- No nail sealing tapes or nail seals necessary
- Cross joints are not permitted
- Do not install damaged boards



- The boards are generally installed at right angles to the rafters
- Joint offset from row to row by at least 1 rafter unit spacing, but at least 40 cm
- Joints and penetrations must be taped rainproof with the GUTEX adhesive system
- Install with rising tongues
- The board cannot be statically supported
- GUTEX Ultratherm is not a load-bearing component (e.g. snow loads)
- Increased levels of moisture inside must be avoided
- Rainwater run-off, especially during the construction phase, can contaminate adjacent building components through fibre abrasion or other impurities. Ensure appropriate water drainage.
- GUTEX wood fibre insulation boards can be exposed to temperatures of up to 100 °C, even over a longer period of time. If higher temperatures are to be expected, e.g. with solar pipes, additional steps must be taken.
- The required minimum clearances from combustible building materials to chimneys etc. are specified in the relevant fire protection regulations and must be adhered to.
- Note the legal requirements for handling wood dust

Note for the following roof pitches:

< 15°	cover with suitable membrane
≥ 15°	no bonding of board joints necessary, provided the standard roof pitch is not undercut by more than $8^\circ\!.$

Hot air welding – guidelines

- No direct flame application; hot air only (hot air device)
- Set hot air blower temperature < 350°
- The hot air device must not be left in one place for longer than 7-10 sec
- If discolouration is seen on the surface of the wood fibre insulation board, the area must be checked and, if necessary, removed

These guidelines protect GUTEX boards (not including GUTEX Thermoflex or GUTEX Thermofibre) from spontaneous combustion; the guidelines for the membranes must also be followed.

个

Fastening tables when using sarking

The fasteners used must be galvanised at minimum.

For deviating designs, the 'Screw dimensioning' form can be found at www.gutex.de/service/be-messung-verbindungsmittel

GUTEX Ultratherm ≤ 60 mm and building height ≤ 10m inland								
Rafter unit spacing ≤ 85 cm Counterlathing 60 × 40		Spacing for Paslode 4.2 × 160 groo- ve RoundDrive® in cm		Spacing for haubold or Paslode 4.6 × 160 smooth (bare or galvanised) in cm				
Roofing load kN/m ²	Snow kN/m ² Wi		Roof pitch			Roof pitch		
		Wind zone	15°	30°	45°	15°	30°	45°
0,30		Wz 1	70	40	45	45	40	45
	≤ 0,85	Wz 2	50	40	45	35	35	30
		Wz 3	35	35	35	25	25	25
		Wz 4	25	25	25	20	15	15
0,60	≤ 0,85	Wz 1	60	30	30	55	30	30
		Wz 2	55	30	30	40	30	30
		Wz 3	40	30	30	25	25	25
		Wz 4	30	25	25	20	20	20
0,95	≤ 0,85	Wz 1	45	25	15	45	25	15
		Wz 2	45	25	15	45	25	15
		Wz 3	45	25	15	30	25	15
		Wz 4	30	25	15	20	20	15


Source: ITW: we cannot guarantee the accuracy of the information in the tables.

Details



Penetration joint

GUTEX Ultratherm
GUTEX adhesive system
GUTEX caulking



Ridge







Verge






Valley

GUTEX Ultratherm
GUTEX adhesive system
GUTEX caulking

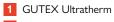


Eaves 1. Variant





Eaves 2. Variant



- 2 Sarking
- 3 Counterlathing (doubled)

Ecological Building Systems

For stockist information and full technical support for your project, please contact Ecological Building Systems or visit www.EcologicalBuildingSystems.com



For over 20 years, Ecological Building Systems has been at the forefront of environmental and sustainable building products supplying a range of innovative airtightness solutions and natural insulations backed up with expert technical support.

As product suppliers in the UK and Ireland, we're happy to assist you with your projects and have expert technical and sales advice on hand.



Call us

Great Britain +44 (0)1228 711511 Ireland +353 46 9432104



Email us

info@ecologicalbuildingsystems.com



Find us

Great Britain Ecological Building Systems UK Ltd., Cardewlees, Carlisle, Cumbria, CA5 6LF, United Kingdom

Ireland Ecological Building Systems Ltd., Main Street, Athboy. Co. Meath, C15 Y678, Republic of Ireland



Discover our solutions online at ecologicalbuildingsystems.com